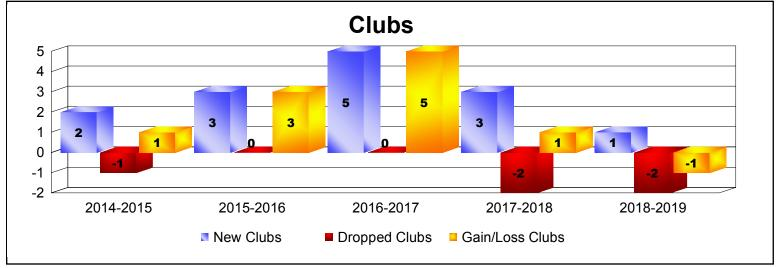
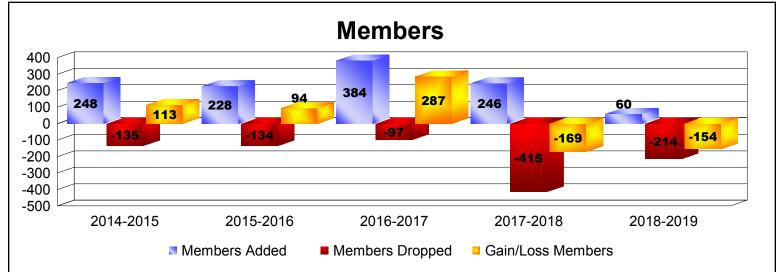
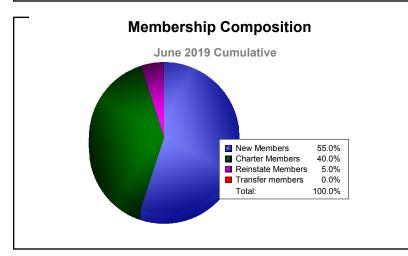
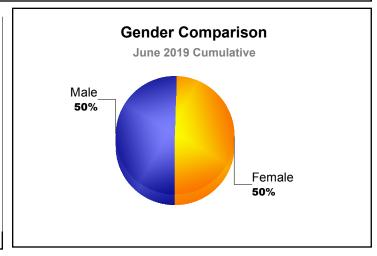
District R 3 As of June 2019 Cumulative

Year	New Clubs	Dropped Clubs	Gain/ Loss Clubs	New Members	Charter Members	Reinstate Members	Transfer Members	Total Member Added	Total Members Dropped	Gain/ Loss Members
2014-2015	2	-1	1	193	52	3	0	248	-135	113
2015-2016	3	0	3	129	79	6	14	228	-134	94
2016-2017	5	0	5	228	149	7	0	384	-97	287
2017-2018	3	-2	1	127	67	51	1	246	-415	-169
2018-2019	1	-2	-1	33	24	3	0	60	-214	-154
Average	3	-1	2	142	74	14	3	233	-199	34









MBR0065 Page 1 of 1 10/3/2019 3:11:50PM